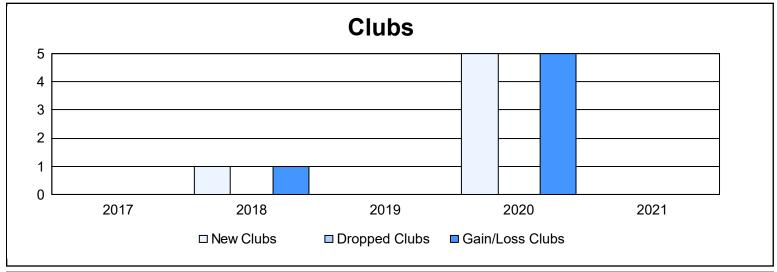
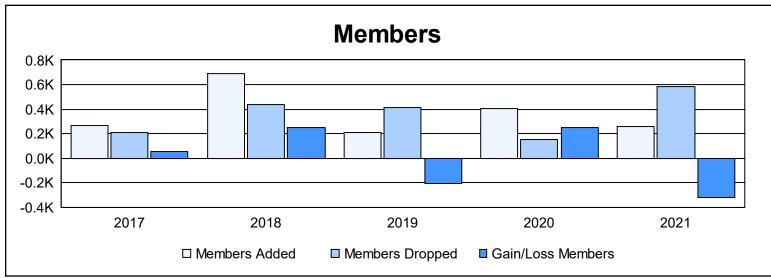
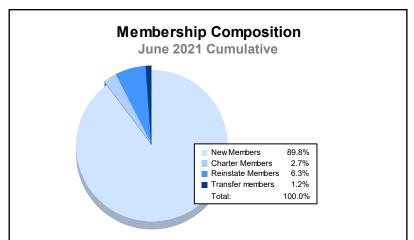
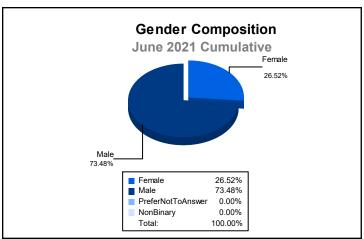
District 300D 3 As of June 2021 Cumulative

Year	New Clubs	Dropped Clubs	Gain/ Loss Clubs	New Members	Charter Members	Reinstate Members	Transfer Members	Total Member Added	Total Members Dropped	Gain/ Loss Members
2016-2017	0	0	0	242	9	10	6	267	213	54
2017-2018	1	0	1	610	41	27	8	686	437	249
2018-2019	0	0	0	178	3	23	5	209	415	-206
2019-2020	5	0	5	203	169	14	15	401	153	248
2020-2021	0	0	0	230	7	16	3	256	580	-324
Average	1	0	1	293	46	18	7	364	360	4









MBR0065 Page 2 of 2 5/10/2022 2:55:10AM